



Measuring Systems for Solids



PRODUCT INDEX ◆

HUMY3000 / HUMY3019 / HUMY300 Continuous inline moisture measuring system for bulk materials







MF3000 Mass flow measurement for bulk materials

12 FS 510M Continuous flow monitoring for bulk materials





FS 700E / FS 710E Dust monitoring for filter break

LC 510M
Contactless level monitoring for bulk material



ORDER INFORMATIONHUMY3000 / HUMY3019 / HUMY300
MF3000 / FS 510M / FS 700E/ FS 710E / LC 510M



HUMY 3000/3019/300

Continuous inline moisture measuring system for bulk materials





Application

The moisture in solids is an important parameter which strongly influences the quality of the product and can increase the economic efficiency of a production fundamentally. HUMY serials is in many processes successfully in use, e.g. for sugar, tobacco, grain, malt, flour, coal, sand, wood shavings, dried food, fertilizer, powder, pigments, plastic granules.

As installation places conveyor belts, screw conveyors, silos, funnels are particularly suitable. The In-Line moisture measurement is also possible in batch processes.

At the measuring the relative permittivity and the high-frequency recession of the solid is measured in the high-frequency range.

The measurement procedure makes a short and simple calibration as well as a high precision of up to 0.1% possible. The measuring probe transmits the data digitally. This makes the measurement assignment disturbance insensitive and allows a distance of the sensor to the end judging unity up to 1000 m.

The system supervising itself has an integrated data logger besides an automatic compensation of temperature and ageing drift, digital and alarm exits. On the LC diaplay are represented the measurement analongusly and digitally.

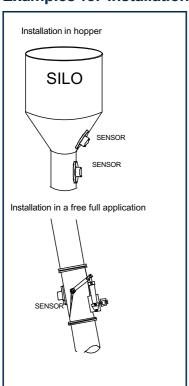
A simple control and parameter setting of all function is carried out via soft keys. For product or process changes different product parameters can be stored.

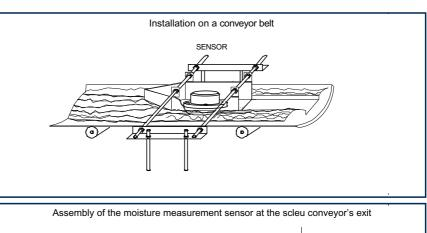
Main Benefits

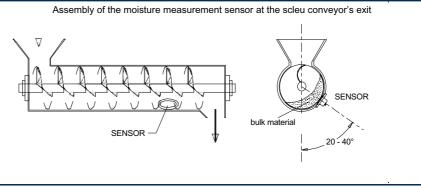
- No samples for the laboratory necessary
- Saving of energy costs
- Improvement on the product quality
- Very short amortization time
- High selective sensitiveness
- High measuring speed

- Precision better than 0.1% (Depends on product)
- Easy and economical installation
- Fast and simple calibration
- Optional ATEX-Version for Zone 20 and Zone 0

Examples for Installations









Application examples of successfully measured products

Chemicals and pharmaceutical

Fertilizer, plastics, phosphate, granules, absorber materials, melamine,

powders, tablets, pasta, foils, salt, potash washing-powder, styrofoam, synthetic material, PVC, acryl pigments

Food- and animal food industry

food means, fish meal, dried food

Grain, rape, sunflower seeds, sugar beets, potato products, flour, starch, milk powder, yeast, bean oil production, casein, gluten, gelatine, malt, hops soya, corn, lenses rice, pasta, beans confectionery, cereals,

Steel industry and power plants:

Ash, Aluminium oxide, iron, cole, coal, coal dust, coke, hydraded lime, sand, quartz, bricks (raw material), ceramic (raw material), gypsum

Wood and paper industry:

Cellulose, saw dust, wood chips, wood pellets

Construction material industry:

Cement, iron-II-sulfat, sand, quartz, gypsum, hydraded lime, limestone powder, bentonite, bricks (raw material), ceramic (raw material)

Other:

Tobacco, nuts, coffee and cacao beans, biscuits, cotton, leather, spices, blossoms

Application



Sand



Animal feed



Mounting in discharge screw (wood-fired power plant)



Grain



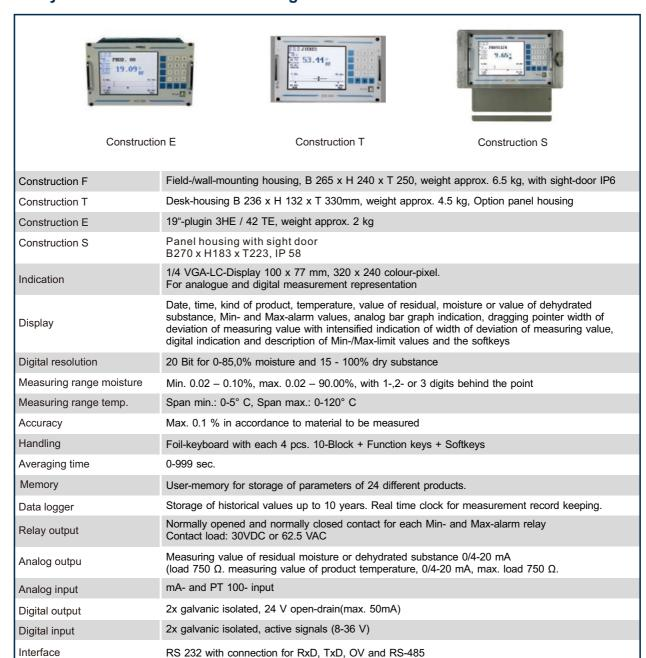
Cereals



Coal



Humy 3000 Technical Data Measuring Unit



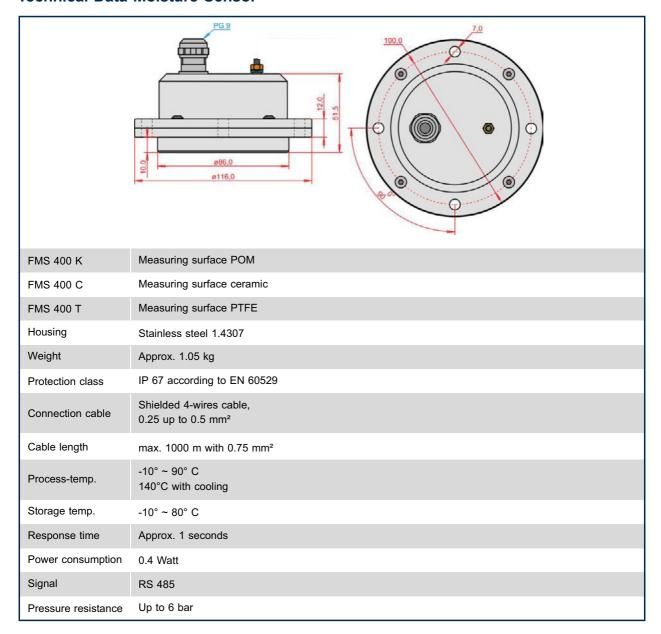
230 V AC / 115 V AC or 24 V AC/DC All supplies can be available simultaneously

(230 VAC and 24 VAC/DC or 115 VAC and 24 VAC/DC).

Power supply



Technical Data Moisture Sensor

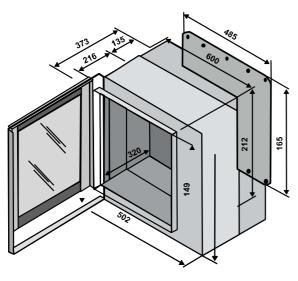






Humy 3019 Technical Data Measuring Unit

Construction F	Field-/wall-mounting housing, B 265 x H 240 x T 250, weight approx. 6.5 kg, with sight-door IP65
Construction T	Desk-housing B 236 x H 132 x T 330mm, weight approx. 4.5 kg, Option panel housing
Construction E	19"-plugin 3HE / 42 TE, weight approx. 2 kg
Construction S	Panel housing with sight door B270 x H183 x T223, IP 58
Perm. temp.	-10° till + 60°C
Storage temp.	-10° till + 70°C
Perm. humidity while operation	10% till 95% (without condensation)
Digital resolution	20 Bit for 0-85 % moisture and 15 - 100% dry substance
Measuring range temp.	Span min.: 0-5° C, Span max.: 0-120° C
Handling	Via Software Hu-Config
Accuracy	max. 0,02 % depending on the measured material
Averaging time	0-999 sec.
Memory	User-memory for storage of parameters of 24 different products.
Data logger	Storage of historical values up to 10 years. Real time clock for measurement record keeping.
Relay output 2X	Normally opened and normally closed contact for each Min- and Max-alarm relay Contact load: 30VDC or 62.5 VAC
Analog outpu 2X	0/4-20 mA with a max. load of 750 Ω or 0/2-10 V with a min. load of 50 k Ω Measuring value of residual moisture /dehydrated substance and product temperature
Analog input	mA- and PT 100- input for additional compensation
Digital output 2X	Galvanic isolated, 24 V open-drain(max. 50mA)
Digital input 2X	Galvanic isolated, active signals (8-36 V)
Interface	RS-232 (front socket connection to PC) RS-485 (half-duplex)
Power supply	230 V AC / 115 V AC or 24 V AC/DC
Power consumption	Max. 6W









Humy 300 Technical Data Evaluation Unit

Housing	DIN-Rail Mounting
Material	PBT
Dimensions	22.5 mm x 114.5 mm x 99.0 mm (without clamps)
Protection class	IP20
Accuracy	Better than 0.1% (depending on product)
Weight	250 g
Perm. temp.	-10° ~ 60°C
Storage temp.	-10° ~ 60°C
Perm. humidity while operation	10% ~ 95% (without condensation)
Digital resolution	20 Bit for 0 - 85% moisture and 15 - 100% dry substance
Measuring range moisture	Min. 0,000 - 0,100%, max. 0,0 - 90%, with 1-,2- or 3 digits behind the point
Handling	Via Software Hu-Config
Averaging	0-999 sec.
Memory	User-memory for storage of parameters of 24 different products.
Relay output	Nominally opened and nominally closed contact for max-alarm relay Contact load: 30VDC or 62,5 VAC
Analog output	Measuring value of residual moisture or dehydrated substance 0/4-20 mA, load 500 Ω .
Digital input	2x galvanic isolated, active signals (8-36 V)
Interface	USB-Interface for Hu-Config; RS 232 with connection for RxD, TxD, OV; RS 485
Software	Hu-Config (included)
Power supply	24 V AC/DC





MF 3000 Mass flow measurement for bulk materials





Function

Our solid flow meter MF 3000 is designed for flow measurement in metallic pipes from a few kg/h to many t/h. The system is suitable for on-line measurements of powders, dusts, pellets, and granules from 1 nm up to 20mm cm in pneumatic or free fall conditions.

The measurement principle of the MF 3000 is based on the physical Doppler-Effect, whereas the sensor generates a uniform field in the microwave frequency range inside the pipe. These microwaves are being reflected by particles passing through the pipe. Calculation of frequency and amplitude changes allows for accurate determination of solid flow. Non-moving particles like dust accumulation are excluded from the calculation.

The installation is simple and cost effective via a welded branch, through which the sensor is screwed flush to the inside of the pipe. The sensor is connected to a DIN-rail mounted transmitter with 4...20 mA, RS232 and RS485 output. The calibration is easy by using our MF–SMART software and a reference flow value.

Main Benefits

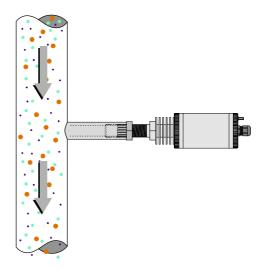
- For pneumatic conveyors and free falling processes
- For all solid materials from a few kg/h to many t/h
- No armatures inside the pipe and inside flush fitting
- Very fast and contactless measurement
- Easy, quick and cost effective installation and start-up
- Galvanic separated DIN-Rail Transmitter with RS232- and RS485-Interface

- Robust stainless steel version, abrasion and maintenance free
- Limit value monitoring with alarm contact
- Sensor-transmitter distance up to 2000 m
- Easy and quick calibration
- Adjustable sensitivity
- Optional: ATEX for Zone 20 and Zone 2 6

Putting into work

A branch is welded onto the pipe. A 18 mm hole is drilled, the sensor is mounted flush with the inner diameter of the pipe. For commissioning and calibration a notebook with our MF-SMART software needed.

Calibration can be performed with either one or multiple reference flow amounts. The measure-ment value is output either analog or as digital signal. A serial COM interface is available at the front of the transmitter to connect a notebook computer and a RS485 interface for connection to a PLC system.





Application examples of successfully measured products

MF 3000 is measuring in pneumatic transportations and free falling processes. The product's grain size can be between 1 nm and 20mm.

The moisture of the measured material is allowed to be changed up to 12%

Materials:

All dust, powders, granulates, panels, threads etc. Also sticking or abrasive materials

Industries:

Animal feed industry
Building materials industry
Cement industry
Chemical industry
Detergent industry
Engineering companies
Food industry
Glass production
Metal production

Range of detection:

from kg/h to many t/h

Pharmaceuticals
Pigment production
Plastic industry
Production of ceramics
Production of rubber goods
Production of textiles
Tobacco industry
Washing powder industry

Applications







Wood Dust Jet Material Plastic Granules



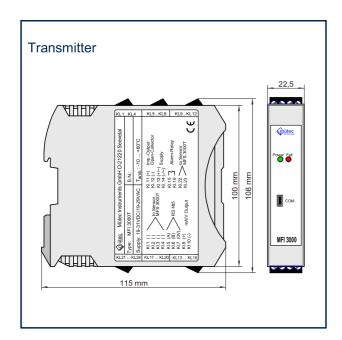





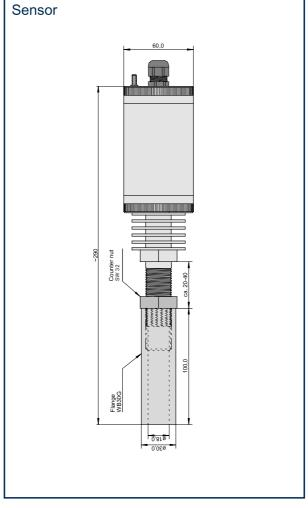
Coal Dust Fertilizer Iron-II-Sulfate



Process Data MF 3000	
Measurement start free fall :	Ca. 1 kg/h
Measurement start pneumatic transport	Ca. 1 kg/h
Max. pipe diameter	DN 300
Grain size	1 nm up to 20 mm
Moisture	Depending on the product
Pressure	Up to 6 bar (Option up to 30 bar)
Process temperature	-20 up to +90°C (Option up to +750°C)
Technical Data Sensor	
Medium touched parts	Stainless steel 1.4307 and PA 6.6
Process connecting	Welding flange
Housing material	Stainless steel 1.4307 or ST52
Protection class	IP 65
Power supply	Via transmitter
Technical Data Transmitter	
Construction	DIN-Rail, 22.5 mm
Auxiliary energy	24 V AC/DC
Power consumption	Max. 2W (+ 0.3-8.5W for thermocouple)
Ambient	
temperature	-10 to +60°C
Protection class	IP 30









FS 510M

Continuous flow monitoring for bulk materials



Application

The FlowSwitch 510M is monitoring the conveying stream of solids.

Failures and problems during the transport or feeding of powders, dust, pellets or granules can be detected early with this device. This helps prevent serious difficulties that can occur due to clogged piping, material loss, or other technical problems with the system.

Scope of Use

Animal feed industry
Building materials industry
Production of ceramics
Chemical industry
Detergent industry
Food industry
Glass production
Metal production

Pharmaceuticals
Pigment production
Power plants
Production of rubber goods
Recycling industry
Synthetic materials
Production of textiles
etc.



Main Benefits

- Reliable, contactless microwave measurement
- For all bulk materials
- Monitors the mass flow in solid handling
- Adjustable sensitivity, damping, hysteresis and filter time
- Easy installation by compact form
- Process connection with welding nozzle

Function

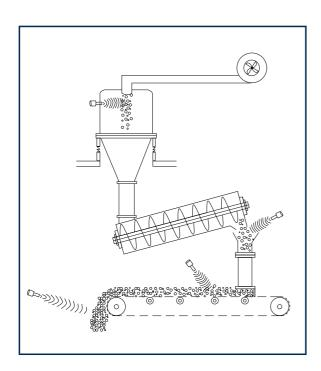
The measurement procedure of the FlowSwitch 510M is based on the physical principle of the Doppler-Effect.

Therefore the sensor sends out a microwave field. If solids move through this field, the microwaves are reflected and received by the sensor again. This is converted into a switching process.

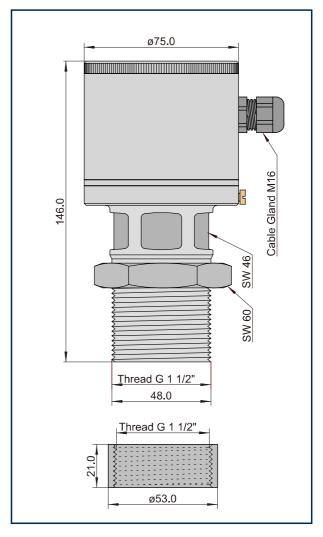
All parameters, like sensitivity, damping, filter time and hysteresis are freely adjustable and, can be configured, due to the bargraph, with an exact value. This enables a variable determination of the switching point resp. a switching process for different mass flows.

The installation can be carried out within pipes, on conveying belts, on fall plates, chutes or at similar transport facilities.

The assembly is simply, economical and easy also afterwards possible.



Technical Data	
Housing material	Stainless steel
Sensor surface	Teflon (optional ceramic)
Protection class	IP65
Ambient temperature	-20°C to +60°C
Process temperature	-20°C to +80°C
Process pressure	2 bar (optional 25 bar)
Power supply	24 VDC (18 - 30 VDC)
Current consumption	Ca. 80 mA at 24 VDC
Transmitting power	10 dBm
Output (switching)	Relay contact (change-over
	contact, potential free)
Switching voltage	35 VAC or 45 VDC
Switching current	min. 10 μA & max. 1 A
Switching power	35 VA or 30 W
Electronic connection	Plug-in screw terminals
Adjustable parameter	Sensitivity, damping, filter,
	hysteresis, min / max switch
Parameterization	Direct at device via buttons
Indicators	LED green (working)
	LED yellow (switch)
	Bargraph (i.a. field intensity)





FS 700E Dust monitoring for filter break



Application

The dust monitor FlowSwitch 700E is used for the detection of filter failure functions e.g. crack or defect in assembling.

By the triboelectric measuring principle a dust breakthrough can be recognized reliable.

Scope of Use

FlowSwitch 700E can be put in metallic pipes and channels which shall be monitored on dust.





Main Benefits

- Maintenance free
- Adjustable sensitivity
- Adjustable switch
- Condition indication with LED
- Stainless steel housing
- Compact form
- Easy installation

Function

The technology is based on a modified triboelectric principle detecting particles interacting with the sensing rod and such particles just passing the rod. Build up on the rod surface will not be detected, only moving particles generate a flow rate proportional signal which is monitored by the electronic.

Installation is done on the clean gas side downstream the filter at a metal duct by welding on of a thread bush boring through the duct wall and screwing in dust watch. On and off distance should this 3-fold of the pipe diameter area, the sensor length 1/3 to 2/3 of the pipe diameter.

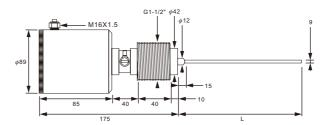
The device isn't usable at products, which build an electric conductive coating between sensing rod and pipe wall, caused of abrasion.

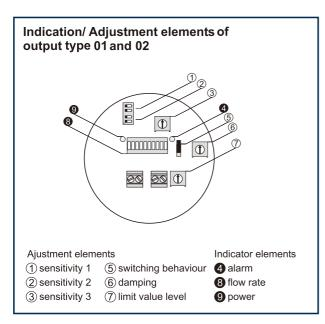
Technical Date

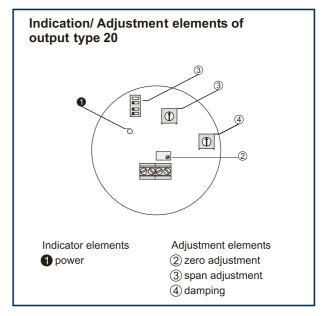
Material	Housing Sensor rod (standard)	Stainl. Steel 1.4571 Stainl. Steel 1.4571
	Isolation (standard) Sealing (standard)	Polyamide (PA) NBR
Ambient Condition	temperature Protection class EMC	-20°C to +70°C IP 67 (EN 60529) According to EN 61326-1
Process	Temperature Pressure	Max. 90°C Max. 2 bar
Output	FlowSwitch_01	Max. 48 V AC/DC, 1A Logic high/low switchable
	FlowSwitch_02	Transistor: galvanic isolated Max. 31 V DC, 15 mA Logic high/low Switchable
	FlowSwitch_20	4-20 mA, galvanic isolated, load < 500
Power supply	FlowSwitch_01/02	1731 V DC, max. 60mA.,
	FlowSwitch_20	24 V DC ± 10 %, max 80 mA
Adjustment	Sensitivity Damping Switchpoint	1180.000 010 s 110 FlowSWITCH_01/02
	Zero set	4 mA, FlowSWITCH_GM20

Dimensions

(Unit::mm)









FS 710E Dust monitoring for filter break

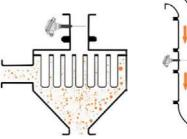


Application

The dust indicator FS710E is for the use on the clean air side to detect dust behind a filter. In this way, filter cracks, fractures or assembly errors are reported automatically and reliably.

Scope of Use

FlowSwitch 710E can be put in metallic pipes and channels which shall be monitored on dust



Inlet

Outlet



Function

The measurement system is based on the triboelectric effect: Particles collide permanently with each other or with other materials, e.g. the wall. Because of this process the particles will be charged in a natural way. If these electrically charged particles are flying next to the sensor rod of FS710E or even touch it, the particles are detected via the charge transfer. Resting particles, such as deposits etc., do not affect the measurement. Therefore a subsequent installation into existing exhaust ducts is possible without any problems.

Installation is quick and easy by welding a threaded socket. The sensor rod is inserted into the pipe and fixed by the thread. The sensor rod length should be at least 1/3 of the pipe diameter and must not touch the opposite side.

During operation, the emerging particle load is continuously gathered and classified in three different categories.

	Particle load	Status LED		Switch output1	Switch output2	
Load category I	low	good	green	closed	closed	
Load category II	medium	prealarm	yellow	opened	closed	
Load category III	high	main	red	closed	opened	

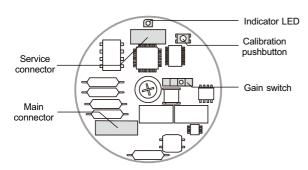


Figure 1 - Vew of board




Figure 3 - Wiring

Main Benefits

- Automatic calibration
- Maintenance free
- Three-condition monitoring
- Two switching points via switching output
- Condition indication by different LED colors
- Compact form
- Protection class IP65
- Easy installation

Technical Data

	Housing	Aluminium		
Material	Sensor rod (standard)	316Ti		
	Protection class	IP 65 (EN 60529)		
	Isolation (standard)	PPS		
Process	Temperature	-20°C to +150°C		
cond.	Pressure	0 to 2 bar		
	Voltage	24 VDC		
Power	Power consumption	max. 50 mA		
supply	Power	< 2 W		
	Storage	-20°C to +60°C		
	EMC	According to EN 61326-1		
	Switch1 and switch2			
	Switch output	Normally energized		
Output	Switching voltage	60 VAC/DC		
	Switching current	Max. 100 mA		
	Switching capacity	6 W		
Calibration	Precalibration and auto	matical recalibration		
	Ambient Temp.	-20°C to +50°C*		
Other	Storage Temp.	-20°C to +70°C		
	Cable	assembled		

Dimensions

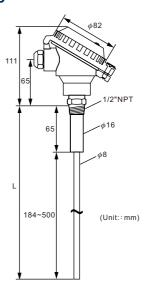


Figure 2 - Dimensions of sensor



LC 510M

Contactless level monitoring for bulk material



Application

The microwave barrier LevelCheck 510M is designed for level monitoring of solids in silos, container, bunkers, shafts, etc.

Furthermore it can be used for: blockage-report, for counting piece goods or for positioning items. The devices are certified up to ATEX Zone 20 and optionally authorized for a process pressure up to 25 bar.

Scope of Use

Animal feed industry
Building materials industry
Production of ceramics
Chemical industry
Detergent industry
Food industry
Glass production
Metal production

Pharmaceuticals
Pigment production
Power plants
Production of rubber goods
Recycling industry
Synthetic materials
Production of textiles
Etc.



Main Benefits

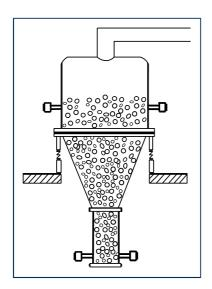
- Reliable microwave measuring principle.
- Self-monitoring with additional relay.
- For level monitoring.
- Adjustable sensitivity, damping, hysteresis and filter time.
- Adjustable via 2 key buttons and bargraph.
- Easy installation by compact form.
- Process connection with flange, thread, etc.

Function

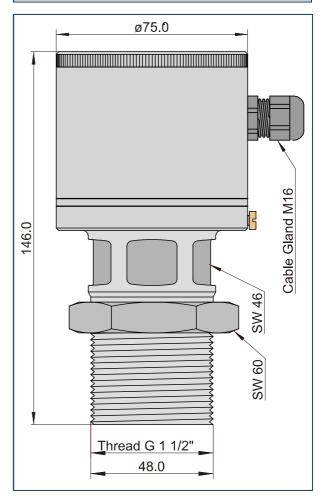
The measurement procedure of the LevelCheck 510M is based on the newest microwave technology. Therefore the sensor sends out a microwave signal. The signal is analyzed by the opposite receiver. Material, which has built up within this field, put a damp on the signal effect. This is con-verted into a switching process. The measurement is contactless.

Sensitivity, signal damping and hysteresis of the microwave barrier can be adjusted continuously and exactly by use of the bargraph. This enables a variable determination of the switching point resp. a switching process for different process applications. The installation can be carried out within silos, bunkers, pipe systems or at similar transport facilities.

The assembly is simple, economical and easy possible also afterwards.

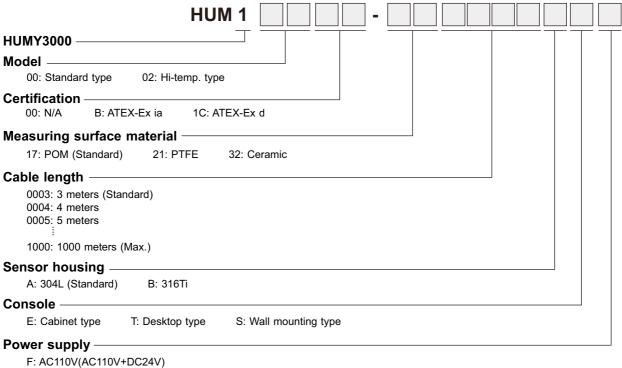


Technical Data				
Housing material	Stainless steel			
Sensor surface	Teflon (optional ceramic)			
Protection class	IP65			
Ambient temperature	-20°C till +60°C			
Process temperature	-20°C till +80°C			
Process pressure	2 bar (optional 25 bar)			
Power supply	18-30 VDC (typical 24 VDC)			
Current consumption	Ca. 80 mA at 24 VDC			
Transmitting power	10 dBm			
Output (switching)	2x Relay output (change-over contact, potfree) optional transistor			
Switching voltage	45 VDC / 35 VAC			
Switching current	Min. 10 μA & max. 1 A			
Switching power	30W / 35 VA			
Electronic connection	Screw terminals (behind a screw cap with cable gland)			
Adjustable parameters	Sensibility, filter time, hysteresis			
Parameterization	via key buttons and switch			
Indicators	LED green (power supply) LED orange (switch) Bargraph			





HUMY3000 ORDER INFORMATION



G: AC220V(AC220V+ DC24V)

HUMY3019 ORDER INFORMATION

	HUM 2		0 0 -			
HUMY3019 ————					T	
Model						
00: Standard type	02: Hi-temp. t	ype				
Measuring surface ma	terial ——					
17: POM (Standard)						
Cable length ———						
0003: 3 meters(Standa 0004: 4 meters 0005: 5 meters	rd)					
1000: 1000 meters (Ma	x.)					
Sensor housing ——						
A: 304L (Standard)	B: 316Ti					
Mounting case 0: N/A 3: HUMY 30						
Plate Q'ty for control 00: N/A 01: 1 pc : 10: 10 pcs	ler ———					
Power supply ———						

F: AC110V(AC110V+DC24V)

G: AC220V(AC220V+ DC24V)



HUMY300 ORDER INFORMATION

06: 6Bar(Standard)

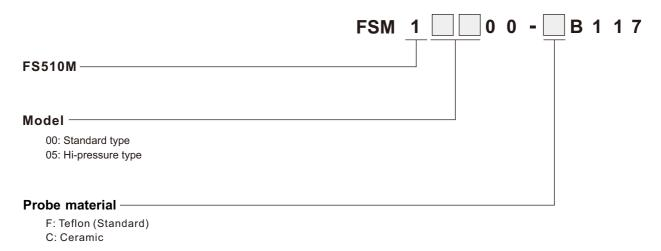
(Hi-temp. type,pressure max 2bar)

30: 30Bar

	HUM 3		0 0	-			
HUMY300-							+
Model							
00: Standard type 02: Hi-temp. type							
Measuring surface material —							
17: POM (Standard) 21: PTFE 32: Ceramic							
Cable length							
0003: 3 meters (Standard) 0004: 4 meters 0005: 5 meters							
: 1000: 1000 meters (Max.)							
Sensor housing————							
A: 304L (Standard) B: 316Ti							
MF3000 ORDER INFORMATION MF3000		MFX 1				- [
Model —							
00: Standard type 02: Hi-temp. type (Up to150°C) 08: Hi-temp. type (Up to450°C)							
Certification —							
00: N/A 1D: ATEX-Dust							
Housing material							
A: 304L (Standard) B: 316Ti							
Operating pressure —							
00: ATM 02: 2Bar							



FS510M ORDER INFORMATION

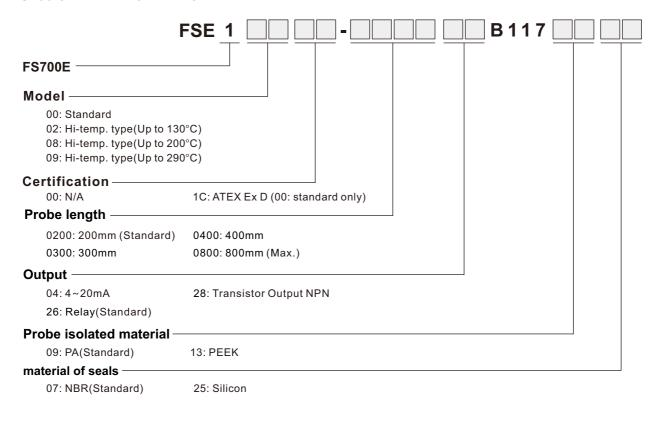


LC510M ORDER INFORMATION	
	LCX 1 0 0 - B117
LC510M	
Model —	
00 Standard type	
05 Hi-pressure type	
Probe material ————————————————————————————————————	
F. Toflon (Chandard)	

- F: Teflon (Standard)
- C: Ceramic



FS700 ORDER INFORMATION



FS710E ORDER INFORMATION

		FSE 2 0000-	
FS710E			
Probe length(L)			
0249: 249mm (Standard)	0300: 300mm	0400: 400mm	
0200: 200mm	0400: 400mm	0500: 500mm (Max.)	
Process connection —			

07: NPT 17: G

Global Network



Head Quarte

Taiwan

FineTek Co., Ltd. - Taipei Head Quarter

No.16, Tzuchiang St., Tucheng Industrial Park

New Taipei City 236, Taiwan TEL: 886-2-2269-6789 FAX: 886-2-2268-6682 EMAIL: info@fine-tek.com

Asia

China

Fine automation Co., Ltd. - Shanghai Factory

No.451 DuHui Rd, MinHang District, Shanghai,

China 201109 TEL: 86-21-6490-7260 EMAIL: info.sh@fine-tek.com

Singapore

FineTek Pte Ltd. - Singapore Office

37 Kaki Bukit Place, Level 4 Singapore 416215

TEL: 65-6452-6340 EMAIL: info.sg@fine-tek.com

Indonesia

FineTek Co., Ltd. - Indonesia Office

Ruko Golden 8 Blok H No.38 Gading Serpong, Tangerang, Indonesia TEL: 62 (021)-2923-1688 EMAIL: info.id@fine-tek.com

Malaysia

FineTek Co., Ltd. - Malaysia Office

8-05, Plaza Azalea, Persiaran Bandaraya, Seksyen 14, 40000 Shah Alam, Selangor, Malaysia

TEL: 603-5524-7168 EMAIL: info.my@fine-tek.com

North America

California, U.S.

Aplus Finetek Sensor Inc. - US Office

355 S. Lemon Ave, Suite D, Walnut,

CA 91789

TEL: 1 909 598 2488 FAX: 1 909 598 3188 EMAIL: info@aplusfine.com

Europe

Germany

FineTek GmbH - Germany Office

Bei den Kämpen 26

21220 Seevetal-Ramelsloh, Germany

TEL: +49-(0)4185-8083-12 FAX: +49-(0)4185-8083-80 EMAIL: info@fine-tek.de

Mütec Instruments GmbH - Germany Office

Bei den Kämpen 26

21220 Seevetal-Ramelsloh, Germany

TEL: +49-(0)4185-8083-0 FAX: +49-(0)4185-8083-80 EMAIL: muetec@muetec.de



Distributor:		